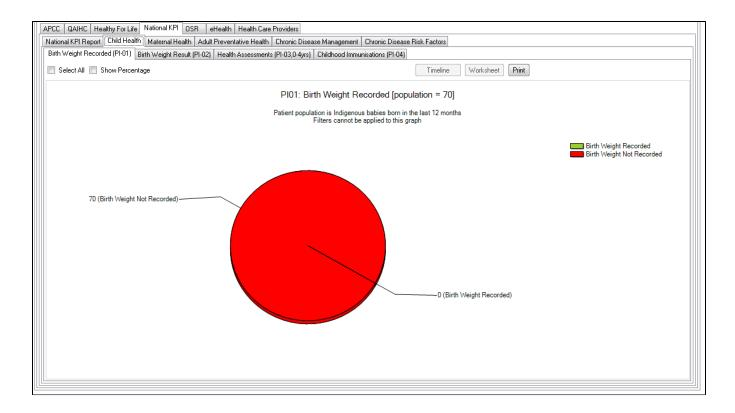
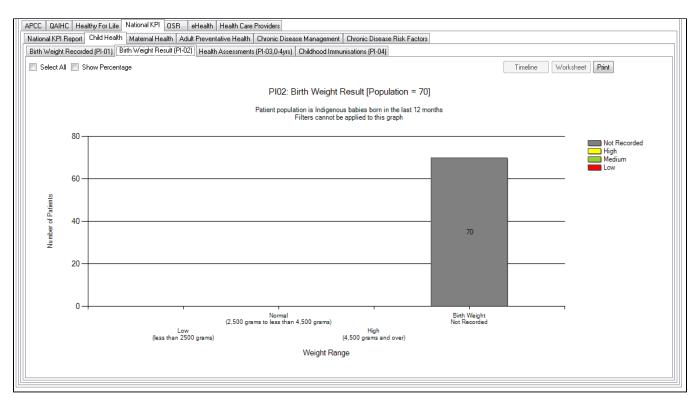
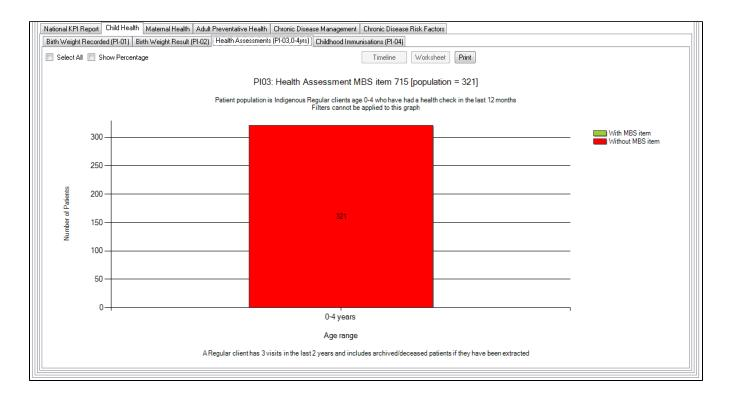
## **Child Health Graph**

The Child Health graph tab contains graphs for indicator PI-01 to PI-04. For full details of each indicator please refer to the NKPI guide here. Each graph is pre-filtered to show only the relevant patients.

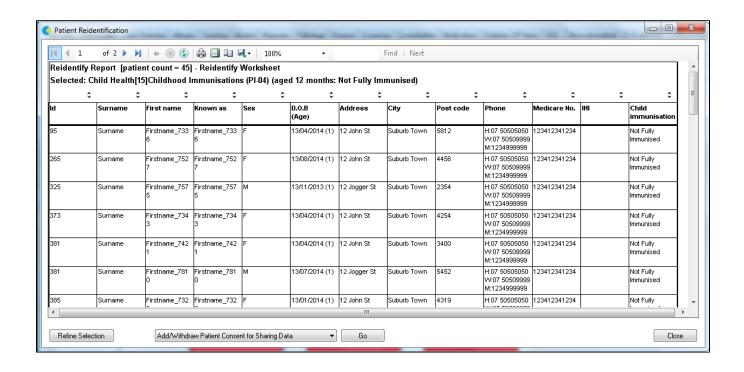








To see the patients of interest, i.e. children aged 12-24 months who are not up to date with their immunisation, double click on the red part of the 12-24 month graph. This will display their full details in the 'patient reidentification' report as for all other CAT4 graphs:



If you need more information on which particular immunisations are missing, you will need to use the instructions in the full NKPI guide found here: